

Optical Carrier Source for the Wavelength-Division-Multiplex-Radio-over-Fiber System Based on the Superstructure Fiber Bragg Grating

Hongjun Yang

School of Electronic Information Engineering
Chengdu University
Chengdu, China
e-mail: yanghongjun@cdu.edu.cn

Yongliang Liu

Chengdu Research Institute
Huawei Technologies Co.,Ltd
Chengdu, China
e-mail: ly.liang81@gmail.com

Yu Wang

Guangdong Planning and Designing Institute of
Telecommunications Co.,Ltd
Guangzhou, China
e-mail: wangyu@gpdi.com

Rui Liu

Guangdong Planning and Designing Institute of
Telecommunications Co.,Ltd
Guangzhou, China
e-mail: liur@gpdi.com

Abstract—Spectral slicing of a supercontinuum source has a good prospect in the applications of the wavelength-division-multiplexing (WDM)-radio-over-fiber(RoF) systems. A comb filter based on superstructure fiber Bragg grating (SSFBG) to slice the supercontinuum spectrum generated in the photonic crystal fiber is designed and experimentally demonstrated. This method provides a low cost solution for WDM-RoF optical source.

Keywords—supercontinuum; wavelength division multiplex (WDM); radio over fiber (RoF); superstructure fiber Bragg grating (SSFBG)

I. INTRODUCTION

The initial purpose of Radio over Fiber (RoF) technology is to improve the utilization of spectrum resources and reduce the cost of remote base station modules. With the continuous development of research on RoF, the advantages of communication system based on RoF technology (such as rich in transmission bandwidth, seamless coverage, large capacity, low loss, etc.) is more and more obvious, which has great development space in the 3G and 4G.

In optical communication, wavelength division multiplexing (WDM) technology has been very mature. It not only exists no technical problems, but also can simplify the network structure that multiplexing the multi-channel RoF signals and transmitting in one fiber. We call it WDM-RoF system[1,2].

The spectral slicing method of supercontinuum spectrum generated in the photonic crystal fiber is studied in this paper. The comb filter based on the superstructure fiber Bragg grating (SSFBG) is designed for the supercontinuum spectrum slicing. And the results are verified by experiment.

II. GENERATION OF SUPERCONTINUUM SPECTRUM

If in RoF system the two mixing-frequency optical waves are from different lasers, with the laser frequency jitter, the frequency difference of the two optical waves will change and cause the phase noise, which has great impact on the performance of millimeter wave signals. However, the advantage of the wavelength interval stability of the supercontinuum spectrum slicing will greatly reduce the phase noise in RoF system. Especially as the cost of the supercontinuum spectrum slicing technology is relatively low, it is a very promising scheme for a multi-channel signal source[3].

The generated supercontinuum spectrum is shown in Fig. 1. The spectrum bandwidth is about 80 nm, and the flat area is from 1545nm to 1575nm. For the 10 channels WDM-RoF system in the experiment, the bandwidth is about 10nm. So the generated supercontinuum spectrum meets the research needs.

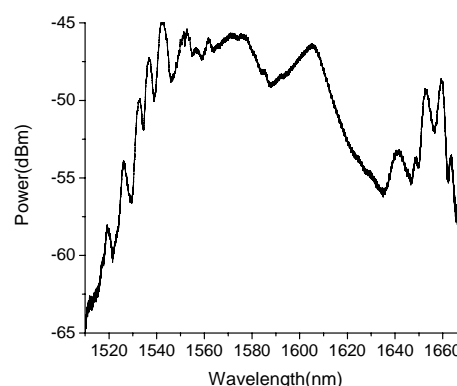


Figure 1. Test graph of SC spectrum

III. DESIGN AND EXPERIMENT OF SSFBG FILTER

A. SSFGB Filter

The refractivity change of uniform fiber Bragg grating (UFBG) can be regarded as a perturbation added to the refractivity of the ordinary fiber core, n_{eff} , the distribution of which is [1,4]

$$\delta n_{eff}(z) = \overline{\delta n_{eff}}(z) \left(1 + \nu \cos \frac{2\pi}{\Lambda} z \right) \quad (1)$$

In (1), $\overline{\delta n_{eff}}(z)$ is the average change of fiber core refractivity, Λ is the period of grating, ν is the fringe visibility, normally equal to 1.

The periodical arrangement of fiber grating in time domain or space domain will make the spectrum discrete. SSFBG is to achieve the comb filtering effect by inserting a blank fiber (sampling fiber grating) or a phase-shifted fiber grating between each UFBG. In the experiment we take a sampling fiber grating as the grating filter.

The influence on SSFBG spectrum the other parameters of sampling fiber grating have is mainly manifested in the changes of amplitude and interval of reflection peak. The parameters affecting the reflection peak amplitude are mainly the sub-grating length, the refractivity modulation of fiber core $\overline{\delta n_{eff}}$ and the spatial sampling period of grating N . The increase of the three parameters can make the amplitude of reflection peak increase.

Studying the parameters affecting the reflection peak interval of sampling fiber grating, from (1), according to the Bragg formula of fiber grating, we can get [5]

$$\Delta\lambda = \frac{\lambda_B^2}{2n_{eff}p} \quad (2)$$

In (2), p is the length of sampling period, $\Delta\lambda$ is the reflection peak interval. The peak interval, $\Delta\lambda$, is inversely proportional to n_{eff} and p , and proportional to λ_B .

Because filtering the supercontinuum spectrum from the same optical source, the wavelengths of each filtered optical wave are strictly correlative and the phase noise is the same, then the difference frequency signal will not produce the phase noise with the temperature drift of optical source. Therefore according to the requirements of WDM-RoF, as long as the reflection peak intervals of sampling fiber grating are fixed from 40GHz to 100 GHz, the millimeter wave signals with good performance can be got in RoF base station.

B. Design and Experiment

SSFBG can be regarded as composed of N ($l=0,1,2,\dots,N-1$) periods in a cascading style. Each period consists of a length of uniform sub-grating, a , and a length of blank fiber, b . The length of each period, $p=a+b$. The total length of SSFBG, $L=Np$, as shown in Fig. 2. Analysis of SSFBG characteristics using the transfer matrix method, suppose the forward transmission mode and the reverse transmission mode of optical field are respectively,

$R(z)$ and $S(z)$, the transfer matrix of each sub-grating multiplied by the transfer matrix of each blank fiber, we can obtain the transfer matrix of each period, then get the transfer matrix of the whole SSFBG.

The effective refractivity of fiber core, n_{eff} , are generally fixed in actual application, and 1310nm and 1550nm are often selected as the transmission bands. So according to (2), the key parameter of determining the reflection peak interval is the period of grating, p .

Taking $p=2.59\text{mm}$, $n_{eff}=1.446$, $\nu=1$, $\overline{\delta n_{eff}}=10^{-4}$, $\lambda_B=1550\text{nm}$, the quantities of sub-grating $N=20$, the duty ratio $(a/p)S=0.05$, we can get the SSFBG simulation when the reflection peak interval is 40GHz.

In Fig. 3 we can see there are about 20 reflection peaks the reflectivity of which is greater than 90%. It meets the need of the design. Fig. 4 shows the local enlarged detail. The peak wavelengths are respectively 1549.006nm and 1549.326nm, and the peak interval is 0.32nm.

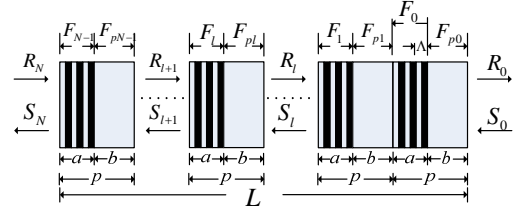


Figure 2. Transfer matrix module of SSFBG

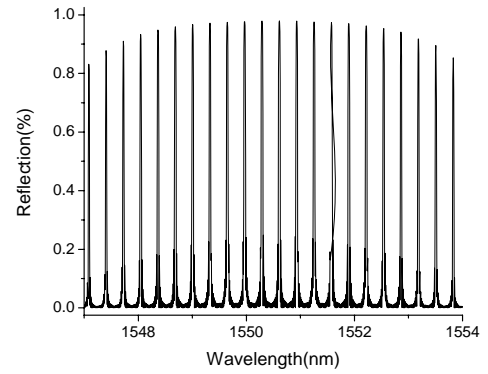


Figure 3. SSFBG reflection spectrum simulation

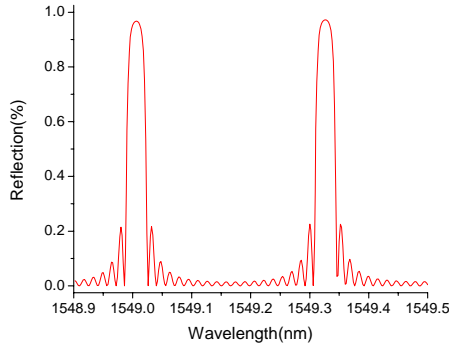


Figure 4. Local enlarged detail of SSFBG simulation

C. Making the SSFBG Filter

Fig. 5 and Fig. 6 respectively show the experimental graph and the theoretical graph of SSFBG when the peak interval is 0.8nm (100GHz). According to the two figures, we can see that compared the experimental result with the theoretical result, the peak of the simulation result is relatively narrow. But their peak intervals maintain a good agreement.

Fig. 7 shows the experimental result of supercontinuum spectrum filtered through SSFBG. Compared with Fig. 6, the distance between the reflection peaks is unchanged in Fig. 7. Because of the relative unflatness of supercontinuum spectrum, the peaks fluctuate. But it does not affect the performance of RF signals generated in the RoF base station.

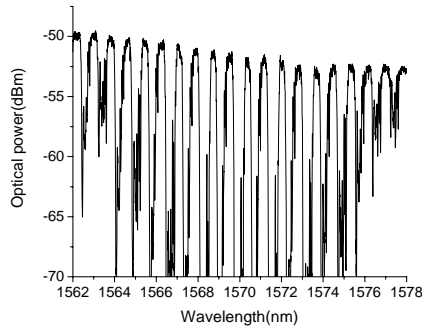


Figure 5. Experimental result of SSFBG

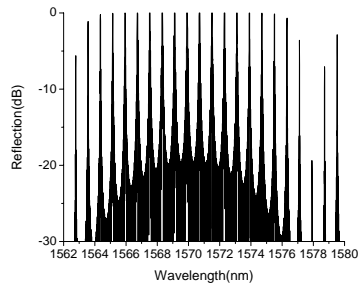


Figure 6. Simulation result of SSFBG

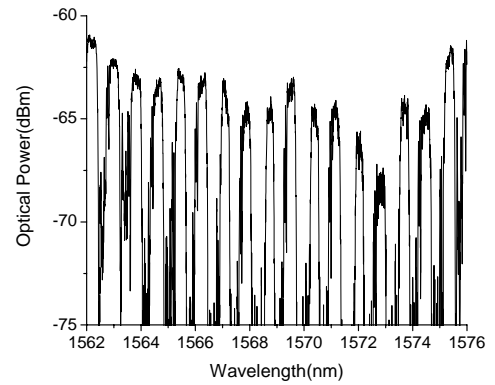


Figure 7. Experimental result of SC spectrum

IV. ANALYSIS AND DISCUSSION

According to the experiment and simulation, the SSFBG can be used for optical heterodyne OCS modulation of RoF and the peak interval is 0.32nm. Among 20 reflection peaks the reflectivity difference doesn't exceed 10%. The increase of $\overline{\delta n_{eff}}$ can cause the peak reflectivity grows, the flatness is better, but the line width increases. The increase of the quantities of grating can also cause the increase of the reflectivity but doesn't affect the line width. On the condition that the duty ratio doesn't change, the increase of the period length of sub-grating can cause the spectral envelope becomes sharper and the line width reduces. These results are verified by experiments.

Comparing the experiment with the simulation of SSFBG, the consistency of their peak interval means this design scheme is feasible. While the millimeter wave signals are generated in RoF base station, as there is no phase noise, the millimeter wavelength from mixing the frequencies is the wavelength difference of two optical waves, which is also the wavelength difference of the corresponding reflection peaks. The experimental results fulfill the actual requirements.

In order to reduce the influence of external conditions on SSFBG, SSFBG should not be too long. And when applied in 40GHz or below 40GHz band, the peak intervals will be smaller. In frequency domain the increase of sampling frequency corresponds to the increase of sampling period in time (or spatial) domain. If we need to keep the same reflectivity, we have to increase the length of sampling fiber grating. If the phase shift is added periodically on sampling fiber grating, the reflection peak intervals can be reduced under the condition that the total length of the fiber is unchanged.

V. CONCLUSIONS

In this paper, the supercontinuum spectrum is generated in the normal dispersion region of photonic crystal fiber. The SSFBG comb filter is designed for the optical source of WDM-RoF and the results are verified by experiments. Finally the effect of some factors on the properties of

SSFBG is discussed. Using SSFBG to generate supercontinuum spectrum in photonic crystal fiber and spectrum slicing have good application prospects in the realization of the optical source of WDM-RoF system.

ACKNOWLEDGMENT

Thank Chengdu University Science & Technology Fund (2012XJZ16).

REFERENCES

- [1] Turan Erdogan, "Fiber grating spectral," *J.Lightw.Technol.*, vol.15, pp. 1277-1294, August 1997
- [2] W.W.Hu, K.Inagaki, and T.Tanaka, "Millimetre-wave band (50 GHz) multi-carrier generation using injection-locking technique for radio-over-fibre WDM communication system," *IEE Electron.Lett.*, vol. 40, pp. 1505-1506, Dec. 2004
- [3] J.Yu, Z.Jia, and L.Xu, "DWDM optical millimeter-wave generation for radio-over-fiber using an optical phase modulator and an optical interleaver," *IEEE Photon.Technol.Lett.*, vol. 18, pp. 1418- 1420, June 2006
- [4] S.Fukushima, C.F.C.Silva, and Y.Muramoto,"Optoelectronic millimeter-wave synthesis using an optical frequency comb generator, optically injection locked lasers, and a unitraveling-carrier photodiode," *J.Lightw. Technol.*, vol. 21, pp. 3043-3051, Dec. 2003
- [5] T.Nakasyotani, H.Toda, and T. Kuri, "Wavelength-division-multiplexed millimeter-waveband radio-on-fiber system using a supercontinuum light source," *J. Lightw.Technol.*, vol.24, pp. 404-411, Jan. 2006