

Characterization of Solar Cells Based Natural Chlorophyll and P3HT Polymer

Agus Supriyanto¹, Fahru Nurosyid¹, Yofentina Iriani¹, Kuwat Triyana², Ari H Remalan¹

¹Physics Department, Faculty of Mathematics and Sciences, SebelasMaret University, Surakarta, Indonesia

²Physics Department, Faculty of Mathematics and Sciences, GadjahMada University, Yogyakarta, Indonesia

Abstract

Characterization of organic solar cells based organic material and polymer using natural chlorophyll and P3HT have been investigated using current-voltage (I - V) Keithley 2602 instrument. Chlorophyll is extracted from *Spirulina* sp by column chromatography method. It is found that the absorbance spectra of chlorophyll is at 410 nm and 667 nm while 450-650 nm for P3HT polymer. The electrical properties of chlorophyll and P3HT show a linear increase of current in response to light. The I - V characteristics of the organic solar cells is measured by using xenon light at intensity of 100 mWatt/cm² and area of 10 mm². It is obtained that the organic solar cells having 7 layers of P3HT has the best I - V characteristics, short circuit current I_{sc} 2,69x10⁻² mA and open circuit V_{oc} 250 mV.

Keyword :organic solar cell, P3HT, chlorophyll, I - V characteristics.

1. Introduction

The use of conjugated polymers in solar cells have been carried out with a variety of theoretical studies, the synthesis of new materials and the search is done to improve the power conversion efficiency and the performance is so much better. One of the polymers are widely studied as the active ingredient is Poly 3-hexylthiophene (P3HT) solar cells. P3HT is a material that is widely studied as an active ingredient of polymer solar cells. P3HT has the structure of regio-regular (RR) which is capable of producing high electrical conductivity, easily soluble in ordinary organic solvents^{1,2}. The growth of P3HT film can be made in the form of films thin with simple techniques, such as spin-coating, dip-coating, inkjet printing and roll-to-roll printing. Otherwise the poli 3-hexylthiophene has a high charge carrier mobility³.

The technology development of sensitization from organic natural products has been attracting many researchers to study since there are available in the nature in a number of variety and large amounts. In the recent years, some researchers had developed the use of organic natural products including chlorophyll for various applications such as sensors, catalysts, solar cells, and optoelectronics^{4,5}. Dye-sensitizing molecule

from chlorophyll is one of those promising compounds to be used in optoelectronics devices. The advantage of this molecule is that with its low molecular weight yet gives high molar extinction and wide visible spectra⁶. The absorption spectra can be tuned to various wavelengths upon complex is formed using different captions for example magnesium, iron, zinc, silver, and copper.

Organic material of natural chlorophyll of *Spirulina* sp has complied characteristics as the active ingredient in solar cells⁷. Requirements for such materials as the active ingredient, namely solar cell material must be capable of being a medium of transfer electric charge carriers as a result of the absorbed photons⁸.

As one of the requirements of the dye that can function as sensitizing agent, the compound itself must be able to transfer electrical charge after absorbing the photon form visible lights⁹. In this work, chlorophyll-porphyrin was isolated from spinach leaves and spirulina microalgae, a certain species of micro algae, and separated using column chromatography. The visible spectra were recorded mainly in the range of 400-700 nm. The charge transfer process in the solution of chlorophyll-porphyrin was measured with or without radiation of visible lights to obtain photoconductive properties. The optoelectronics devices based on

organic compounds are expected to be developed using chlorophyll. We observed that the visible spectra of chlorophyll are reminiscent of synthetic chlorophyll that have been long to be studied for solar cells. Upon radiation using visible lights, photoconductivity of chlorophyll isolated from spinach and spirulina micro algae are $6.0 \times 10^{-5} \text{ ohm}^{-1} \text{ cm}^{-1}$ and $1.2 \times 10^{-4} \text{ ohm}^{-1} \text{ cm}^{-1}$, respectively¹⁰.

2. Methodology

The P3HT polymers layer was deposited onto ITO substrate by spin coating technique using porphyrin solution in acetone. Then, chlorophyll was coated onto the film (ITO/ chlorophyll) by the same technique. The films were characterized by ultraviolet-visible (UV-Vis) spectrophotometer to investigate the optical absorption within a wavelength region from 300 nm to 800 nm. Alumina electrode was prepared on the films by electron beam evaporation technique.

The current–voltage characteristics in dark at room temperature was obtained using a 2602A Keithley instrument. The performance under dark and illumination was performed to study the *I-V* characteristic solar cells. The device was illuminated by a visible light from tungsten light source with adjusting the light intensity 100 mWcm^{-2} was obtained. The intensity was controlled by solar power meter and temperature was measured by thermocouple. The illuminated cell area was 10 mm^2 . The photosensitizer parameters such as short circuit current density (J_{sc}), and open circuit voltage (V_{oc}) were obtained from the intersection axis of current and voltage from the current-voltage curve under dark and illumination, respectively. Fig. 1 shows the structure of an organic solar cells of ITO/Pedot:PSS/P3HT/Chlorophyll/Al.

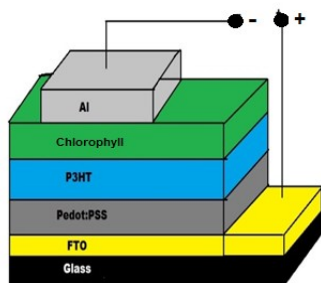


Fig.1. The structure of Solar Cells Organics of FTO/Pedot:PSS/P3HT/Chlorophyll/Al

3. Results and Discussions

3.1. 3.1 UV-vis Spectra of P3HT and Chlorophyll

Fig. 2 shows the absorption spectra of P3HT film with 0.1%, 0.5% and 1% concentration. These spectra suggest that the P3HT films had been grown successfully on ITO substrate. The P3HT film shows the highest absorption under irradiation of UV and Visible with the wavelength range 400 to 650 nm. Concentration increases, the absorbance will also increase. Fig. 3 shows the absorption spectra of chlorophyll film. The chlorophyll film by chromatography methods shows the highest absorption under irradiation of light with the peak of wavelength range 420 and 660 nm.

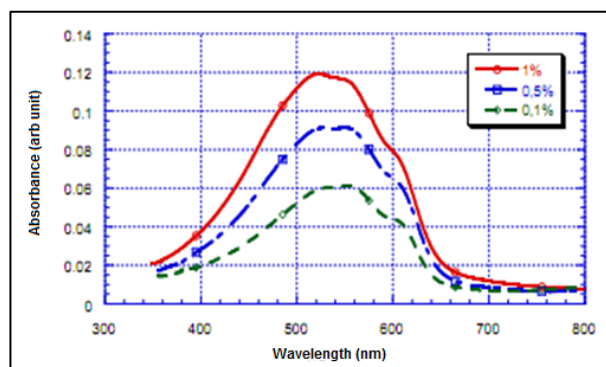


Fig. 2. Absorption spectra of P3HT film with 0.1%, 0.5% and 1% con

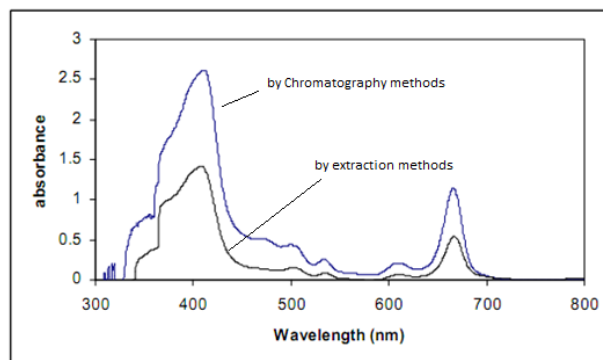
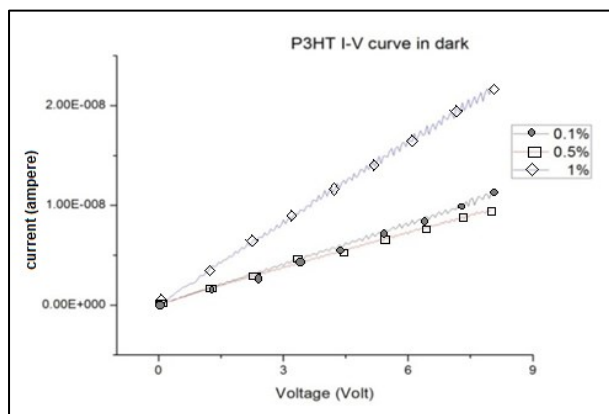


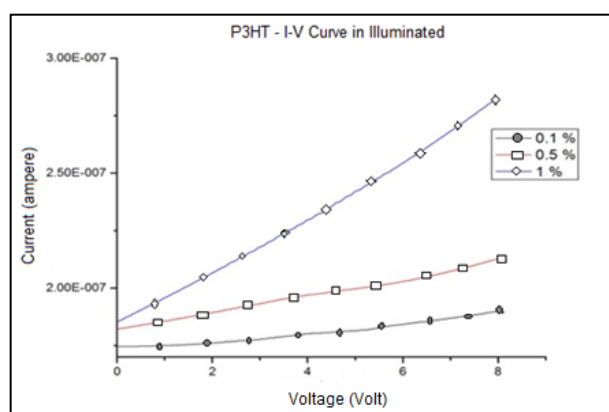
Fig.3. UV-Vis spectra of chlorophyll isolated from Indonesian spirulina microalgae by extraction and chromatography methods

3.2 Photoconductivity of P3HT

The current-voltage behavior of a device prepared using natural P3HT under dark and under illumination was then studied photoconductivity properties. A Keithley high voltage source Model 2606A and a personal computer were used in this experiment. The devices show photosensitizing effect, Figure. 4.



(a)



(b)

Fig. 4. The Current-Voltage Characteristics of P3HT films under dark (a) and illuminated conditions (b)

3.2. 3.3 The I-V Characteristics Solar Cells

The I - V characteristics of the organic solar cells was measured by using xenon light at intensity of 100 mWatt/cm^2 and area of 10 mm^2 . It was obtained that the organic solar cells having 7 layers of P3HT has the best I - V characteristics, short circuit current I_{sc}

$2.69 \times 10^{-2} \text{ mA}$, open circuit V_{oc} 250 mV, fill factor FF 0.29% and efficiency η 1.95×10^{-2} . Shown in Fig.5 is the I - V characteristic of solar cells organics.

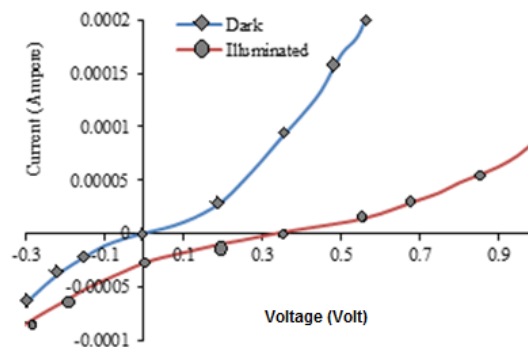


Fig. 6. The I - V characteristic of solar cells organics.

4. Conclusions

Poly 3-hexylthiophene (P3HT) film have been deposit by spin coating method. We have investigated the optical (absorption spectrum) and electrical (photoconductivity) characteristic of P3HT film. The absorption band of P3HT covers 400-650 nm. Absorbance of P3HT increases linearly with the concentration. The I - V characteristics of the organic solar cells was measured by using xenon light at intensity of 100 mWatt/cm^2 and area of 10 mm^2 . It was obtained that the organic solar cells having 7 layers of P3HT has the best I - V characteristics, short circuit current I_{sc} $2.69 \times 10^{-2} \text{ mA}$ and open circuit V_{oc} 250 mV.

Acknowledgements

The authors are very thankful to the Directorate General of Higher Education, Indonesia. This work was mainly funded by Hibah Unggulan Perguruan Tinggi the Directorate General of Higher Education, Indonesia, grant year of 2014.

References

1. A. Bahtiar, A. Aprilia, Fitrillawati, Sel surya Polimer : state of Art dan Progres Penelitiannya di Universitas Pajajaran, *Jurnal Material dan Energi Indonesia*, 2011, Vol.01. No.01, p7 – 14
2. S. Hugger, R.Thomann, T. Heinzel, T.Thurn-Albrecht, Semicrystalline Morphology in Thin Films of Poly(3-hexylthiophene), *Colloid PolymSci*, (2004), pp 932-938

3. Jan Obrzut and Kirt A. Page, Electrical conductivity and relaxation in poly(3-hexylthiophene), *Phys. Rev. B* 80, 195211, 2009
4. A. Supriyanto, Kusminarto, K. Triyana, Roto, M.M. Salleh dan A.A.Umar.. *Photosensitizing Effect of Porphyrin Films as Organic Photodetector. Journal of Materials Science and Engineering*. 2010, Volume 4, No.8 (Serial No.33), p40-44
5. K. Shimatani, H. Tajima, T. Komino, S. Ikeda, M. Matsuda, Y. Ando, and H. Akiyama, The Electroluminescence Spectrum of Chlorophyll *a*, *J.Chemistry Letters* (2005),Vol.34, No.7 page(s) 948-949
6. K. Aoki, Y. Takeuchi, Y.Amao, Visible-Light Sensitisation Nanocrystalline TiO₂ by Mg Chlorophyll-a through Axial Imidazole 4 acetic Acid Ligand, *J.Chem.Soc.Jpn.*, 2005, 78, pp. 132-134
7. Tang,C.W. and Albrecht,A.C., Photovoltaic effects of metal-chlorophyll-a-metal sandwich cells. *J.Chem Phys* 62 (1975), (6): page(s) 2139-2149
8. Sumaryanti, Utari, A. Supriyanto, B. Purnama. Karakterisasi Optik dan Listrik Larutan Klorofil Spirulina Sp sebagai Dye Sensitized Solar Cell. *Jurnal Material danEnergi Indonesia*. 2011. Vol 01 no 01. pp 141-147
9. A. Yakimov, High Photovoltage Multiple-heterojunction Organic Solar Cell Incorporating Interfacial Metallic Structure, *Appl. PhysLett*, (2002),80:1667-1669
10. A. Supriyanto, Kusminarto, K. Triyana, Roto. Optical and Electrical Characteristics of Chlorophyll-Porphyrins Isolated from Spinach and Spirulina Microalgae for Possible Use as Dye Sensitizer of Optoelectronic Devices. *International Conference On Chemical Sciences*. (2007).