An Efficient Sleeping Scheduling for Save Energy Consumption in Wireless Sensor Networks

Jia Shu-Guang¹, Lu Li-Peng¹, Su Ling-Dong¹, Xing Gui-Lan¹, Zhai Ming-Yue^{1,2} 1 School of Electronic and Electric Engineering, North China Electric Power University Beijing, China 2 Corresponding Author:zhaimingyue@ncepu.edu.cn

Abstract—Smart grid has become one hot topic at home and abroad in recent years. Wireless Sensor Networks (WSNs) has applied to lots of fields of smart grid, such as monitoring and controlling. We should ensure that there are enough active sensors to satisfy the service request. But, the sensor nodes have limited battery energy, so, how to reduce energy consumption in WSNs is a key challenging. Based on this problem, we propose a sleeping scheduling model. In this model, firstly, the sensor nodes round robin is used to let as little as possible active nodes while all the targets in the power grid are monitored; Secondly, for removing the redundant active nodes, the sensor nodes round robin is further optimized. Simulation result indicates that this sleep mechanism can save the energy consumption of every sensor node.

Keywords-Wireless Sensor Networks;target monitoring; nodes round robin;redundant active nodes;node state transition

I. INTRODUCTION

With the rapidly development of the information technology, Wireless Sensor Networks (WSNs) technologies are also being deployed at tremendous rate. Recently, smart grid has put forward, and it is a broad collection of technologies that delivers an electricity network that is flexible, accessible, reliable and economic [1]. The power grid wanted to have the ability of intelligent power transmission and power distribution. And then, it is needed to let the Information and Communication Technologies apply into the power grid[2-3].

Wireless Sensor Networks just like a distributed processing system which has many advantages such as high monitoring accuracy, high fault-tolerance, broad coverage area, remote telemetry, remote control, self-organization, etc.[4].Because the energy of sensor nodes often provided by battery with limited capacity and the nodes often locate at the typically hazardous or unfriendly environment, how to reduce the energy cost of every sensor node as much as possible and prolong the network lifetime have became an vital consideration in network design.

We all know that when a node is in sleep mode, it can not perform its tasks and will not consume any energy. WSNs have high node density, and if we make all the sensor nodes active to meet all the service requirements from the application layer, it will not only bring unnecessary waste but also the collected data has high correlation and redundancy. MAC layer often use the strategy of "Monitor/Dormancy" to save energy.

Many research works had been focused on the energy saving. A node scheduling scheme was developed in [5]. When the node discovers that its neighbors will monitor its monitoring area, it will turn off to sleep. Meanwhile, the nodes' state will not affect the overall service provided. In [6], the mechanism of balance node energy consumption had been proposed to save the energy consumption. A centralized node scheduling algorithm is put forward in[7]. This mechanism make the active sensor nodes as little as possible and ensure every target can be monitored. Based on distributed nodes redundancy judge mechanism, Energy aware Cove range based Node Scheduling Scheme (ECNS) and Continuous Target Monitoring based Node Scheduling Scheme(CTMNS) are put forward in[8].ECNS turns off redundant active nodes while the network coverage, connectivity and nodes self-protection are satisfied; TMNS activates as little as possible sensor nodes to satisfy the coverage need of target monitoring.

In order to save the limited energy and prolong the lifetime of the WSNs and then, make all monitoring targets with longer monitoring time, we propose a mechanism of round robin, and further optimize the mechanism to remove the redundant active nodes on condition that all the targets are monitored. But, we can not let the sensor nodes in active mode at time slot t always active within a cycle. Hence, we must consider the energy balance of the whole network.

The remainder of this paper is organized as follows. Section 2 gives the system model which include model which include sensor node model, target monitoring model and sleep mechanism mathematical model. The specific method of sensor node sleeping scheduling is proposed in section 3. The simulation result of the mechanism is presented in section 4.In the last section 5, we conclude the paper.

II. SYSTEM MODEL

A. Sensor Node Model

In Wireless Sensor Networks, sensor nodes will provide services to satisfy the service requirement. It is made up of four basic components: a sensing unit, a processing unit, a transceiver unit and a power unit [9]. Among the four units, the power unit will provide electrical energy for other units of the node, and the energy consumption mainly concentrate in the sensor module, Processor Module and the wireless communication module. However, the wireless communication module mainly includes four states, i.e., sending state, accepting state, idle state and sleep state. Energy consumption of sensor node expresses in Figure1.From the figure below, we can know that the wireless communication module is the chiefly energy dissipation module. The energy consumption of sensor node in sleeping state is far less than it is in other state, such as, sending state, accepting state, idle state.So,let sensor node in the sleeping state with the lowest energy consumption is the best method to save node energy.

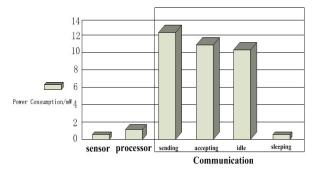


Figure 1. Energy consumption of sensor node

For a sensor node, we define a binary variable x_{it} to express the sensor node whether it is active or not at time slot t. We set $x_{it} = 1$ while sensor node p_i is active at time slot t, and set $x_{it} = 0$ while sensor node p_i is sleep at time slot t. Under a sleep scheme, each sensor has a energy consumption

within a cycle $\alpha_i = \sum_{t=1}^{I} x_{it}$.

В. Model of Target Monitoring in Smart Grid

In smart grid, installing lots of sensor nodes to electric elements is to monitor its running status, physical parameter and other physical information, such as: voltage, electric current, frequency, temperature, humidity, and so on. With respect to the high-density deployment of sensor nodes, every monitoring targets can be monitored by many sensor nodes as well as every sensor node can monitor many monitoring targets. Figure 2 is the model of sensor nodes target monitoring. There are some sensor nodes and five different targets. Every target can be monitored by the sensor nodes which deploy in the area with the target center at the origin and of radius R. The other sensor nodes out of the round can not monitor the target even if it is active.

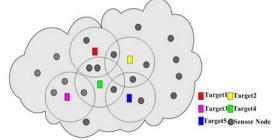


Figure 2. Model of sensor nodes target monitoring

C. Sleeping Mechanism Mathematical Model

In the whole cycle, there is energy consumption for every sensor node in WSNs. We will list a constraint equation to minimize the maximum energy consumption, and achieve the object of extending the lifetime of the network.

At first, we need to explain the symbol of the sleep mechanism model:

i :index of sensors provided service t_i , where $1 \le i \le n$;

j :index of service ,where $1 \le j \le m$;

t :index of time slots, where $1 \le t \le T$;

 d_i :target t_i at least needs d_i active sensors at any time slot t;

 p_i : sensor node, where $1 \le i \le n$;

 t_i :monitoring target, where $1 \le j \le m$;

 T_i : the set of targets that can be provided by sensor node p_i , i.e., the subset of the target $T = \{t_1, t_2, \dots, t_m\}$;

 P_i : the set of sensors that can provide service t_i , i.e., the subset of the service $P = \{p_1, p_2, \dots, p_n\}$.

Based on the notations above, and the aim of minimize the energy consumption of every sensor node, we obtain an Integral Linear Programming as follows [10]: **Objective Function:**

$$\min \alpha$$
 (1)

Constraint Equation:

$$\sum_{\substack{p \in P_j}} x_t \ge d_j \quad , \forall l \le j \le m, \quad l \le t \le T$$
(2)

$$\sum_{t=1}^{T} x_{it} = \alpha_i \le \alpha \qquad , \forall 1 \le i \le n$$
(3)

$$x_{it} = \{1, 0\} , \forall 1 \le i \le n, 1 \le t \le T$$
 (4)

For solving the Zero-One type Integral Linear Programming, we can use constraint (5)[10]to replace constraint (4).

$$0 \le x_{it} \le 1, \forall 1 \le i \le n, 1 \le t \le T$$
⁽⁵⁾

Through solving the new LP (1)-(3) and (5), we can get a set of optimum solution $x_{i_{i_{j}}}^{L1}$. The value of $x_{i_{j_{j}}}^{L1}$ might not integer, so we should round the optimum solution. x_{ii}^{H1} represents the integral optimal solution obtained based on rounding $x_{i_i}^{L1}$. When the node is selected to active, the value $x_{it}^{H1} = 1$ and when the node is selected to sleep, $x_{it}^{H1} = 0$.

III. THE METHOD SLEEPING SCHEDULING

In this section, we will come out with a heuristic approach. In WSNs, the sensor node sleeping scheduling is NP-Hard even if under the most simple restricted situation and network model. So, we only utilize the heuristic approach to get our approximate optimization scheme. Our destination is to make the least sensor nodes assigned to work to save the energy consumption and make the work distributed to each node as far as possible to balance the energy distribution of the whole network when active sensor nodes satisfy all the service requirements of the application layer.

This scheme is proposed at the condition of the following situation:

(1)In the entire cycle, services which service requests to provide is steady at any time slot t;

(2)What services will be provided by sensor p_i , i = 1, 2, ... n is changeless;

A. Sensor Nodes Round Robin

By observing the value of $x_{i}^{L1}, 1 \le i \le n$, we can know $x_{i1}^{L1} = x_{i2}^{L1} = \dots = x_{iT}^{L1}$. So, we use the different methods to select active sensor between time slot t = 1 and t = 2 to t = T:

(1)At time slot t = 1, for every target t_j , we selected the first d_j sensors which can monitor t_j and have the highest x_{i1}^{L1} to be active, and then let the corresponding sensor nodes state $x_{i1}^{s_j} = 1$. So, we can obtain a matrix X_{1}^{L} which expresses the state of all the sensor nodes at time slot t = 1.

$$X_{1}^{L} = \begin{bmatrix} x_{11}^{s_{1}} & x_{11}^{s_{2}} & \cdots & x_{11}^{s_{m}} \\ x_{21}^{s_{1}} & x_{21}^{s_{2}} & \cdots & x_{21}^{s_{m}} \\ \vdots & \vdots & \cdots & \vdots \\ x_{n1}^{s_{1}} & x_{n1}^{s_{2}} & \cdots & x_{n1}^{s_{m}} \end{bmatrix}$$
(6)

(2)At time slot t = 2 to t = T, for every target t_j , we need to total the matrices which express the state of all the sensor nodes at time slot t = 0 to t - 1, and then a new matrix is obtained: $X_t^{'} = \sum_{r=1}^{t-1} X_r^{L}$. And then, we arrange the sequence of column j of the matrix $X_t^{'}$ in descending order, and choosing the first d_j sensors which can monitor target t_j to active, and let $x_{it}^{s_j} = 1$. At the same time, we can obtain a matrix X_t^{L} which expresses the state of all the sensor nodes at time slot t,

$$X_{t}^{L} = \begin{bmatrix} x_{1t}^{s_{1}} & x_{1t}^{s_{2}} & \cdots & x_{1t}^{s_{m}} \\ x_{2t}^{s_{1}} & x_{2t}^{s_{2}} & \cdots & x_{2t}^{s_{m}} \\ \vdots & \vdots & \cdots & \vdots \\ x_{nt}^{s_{1}} & x_{nt}^{s_{2}} & \cdots & x_{nt}^{s_{m}} \end{bmatrix}$$
(7)

(3)For every matrix X_{t}^{L} , $1 \le t \le T$, we need to make every row of X_{t}^{L} to do logical OR operation, i.e., $x_{it}^{sL} = x_{it}^{s_1} \lor x_{it}^{s_2} \lor \ldots \lor x_{it}^{s_m}$, and get Y_{t}^{L} which expresses the state of every sensor node at time slot t. At last , we can get Y^{L} :

$$Y^{L} = (Y_{1}^{L}, Y_{2}^{L}, ..., Y_{T}^{L}) = \begin{bmatrix} x_{11}^{sL} & x_{12}^{sL} & \cdots & x_{1T}^{sL} \\ x_{21}^{sL} & x_{22}^{sL} & \cdots & x_{2T}^{sL} \\ \vdots & \vdots & \cdots & \vdots \\ x_{n1}^{sL} & x_{n2}^{sL} & \cdots & x_{nT}^{sL} \end{bmatrix} (8)$$

The total energy consumption of every sensor node can be obtained by summing every row of the array Y^L ,

$$E^{L} = (E_{1}^{L}, E_{2}^{L}, ..., E_{n}^{L})^{T} = (\sum_{t=1}^{T} x_{1t}^{sL}, \sum_{t=1}^{T} x_{2t}^{sL}, ..., \sum_{t=1}^{T} x_{nt}^{sL})^{T} (9)$$

B. Improved Sensor Nodes Round Robin

To some extent, the mechanism mentioned in 3.1 has save some energy consumption to the whole WSNs. But, it also has some limitation. We will list a simple example to explain the limitation. Supposed that $T_1 = \{t_1, t_2, t_4\}$, $T_2 = \{t_1, t_2, t_3\}$, $T_3 = \{t_1, t_3, t_4\}$, $d_1 = d_2 = d_3 = 1, T = 1, x_{31} > x_{11} > x_{21} > x_{41}$. Based on the method of 3.1, we can obtain the result as follows:

$$X_{\perp}^{L} = \begin{bmatrix} 1 & 0 & 0 \\ 0 & 0 & 0 \\ 0 & 1 & 1 \\ 0 & 0 & 0 \end{bmatrix}, Y^{L} = \begin{bmatrix} 1 \\ 0 \\ 1 \\ 0 \end{bmatrix}$$

Through the analysis of the result, it leads to excess active sensor nodes. Because sensor node p_1 can monitor target t_1 , t_2 and t_3 at the same time. When node p_1 is in active state, it is not need to let other sensor nodes to active for satisfying all the monitoring targets: t_1 , t_2 and t_3 .

And therefore, it is need to improve the sensor sleep mechanism above and achieves the aim of removing the redundant active nodes. In this new LP, we use constraint (10) to replace constraint (5):

$$0 \le x_{it} \le x_{it}^{sL}, \forall 1 \le i \le n, 1 \le t \le T$$

$$(10)$$

The optimum solution $x_{it}^{H1}, 1 \le i \le n, 1 \le t \le T$ will be obtained by solving (1) to (3) and (10). And the value of every sensor is not steady at each time slot, i.e., $x_{i1}^{H1} = x_{i2}^{H1} = \dots = x_{iT}^{H1}$ is not true. So we use the following ways to select active sensor to satisfy the monitoring targets.

In this rounding process, for all time slot, we consider the sensors active or sleep time slot by time slot. For each time slot t and each target t_j , we select the first d_j sensors which can monitor t_j and have the highest $x_{ii}^{H_1}$ to be active, and then let corresponding sensor nodes state $x_{ii}^{s_j} = 1$. In a similar way,

we can get a matrix $X_{i}^{H}, 1 \le t \le T$, a column vector $Y_{i}^{H}, 1 \le t \le T$, a matrix Y^{H} and energy consumption matrix E^{H} . The relationship of x_{it}^{L1} and x_{it}^{H1} is $x_{it}^{L1} \ge x_{it}^{H1}$, so, $Y^{H}(i,t) \le Y^{L}(i,t), E_{i}^{H} \le E_{i}^{L}$ and $E^{H} \le E^{L}$ is obvious.

$$Y^{H} = (Y_{1}^{H}, Y_{2}^{H}, ..., Y_{T}^{H}) = \begin{bmatrix} x_{11}^{sH} & x_{12}^{sH} & \cdots & x_{1T}^{sH} \\ x_{21}^{sH} & x_{22}^{sH} & \cdots & x_{2T}^{sH} \\ \vdots & \vdots & \cdots & \vdots \\ x_{21}^{sH} & x_{22}^{sH} & \cdots & x_{2T}^{sH} \end{bmatrix}$$
(11)

$$E^{H} = (E_{1}^{H}, E_{2}^{H}, ..., E_{n}^{H})^{T} = (\sum_{t=1}^{T} x_{1t}^{sH}, \sum_{t=1}^{T} x_{2t}^{sH}, ..., \sum_{t=1}^{T} x_{nt}^{sH})^{T}$$
(12)

IV. SIMULATION

In this section, we verify the theoretical results of the above algorithms through the simulation software of MATLAB.

TABLE II.

The following Table 1 and Table 2 list one of running results with MATLAB. In this simulation, there are 20 sensors node and 5 services and cycle time T=4. For each service s_j , how many active sensors will be needed is given from a discrete uniform distribution, i.e., $d_j \in \{3, 4, ..., 8\}$. α_{it}^{SL} and α_{it}^{SH} represent every sensor's state whether it is active or not. E_i^L and E_i^H indicate all the energy cost of every

node p_i in the entire cycle, i.e., $E_i^L = \sum_{t=1}^T \alpha_{it}^{SL}$ and

 $E_i^H = \sum_{t=1}^T \alpha_{it}^{SH} \cdot \alpha_{H1}$ and α_{H2} show the maximum value of

 $\alpha_{T}^{^{H1}}$ and $\alpha_{T}^{^{H2}}$. Table 1 and table 2 use the sleep mechanism in section 3.1 and section 3.2 respectively. Figure.3 is the corresponding diagram of the energy consumption of every sensor node.

 TABLE I.
 The result used the sleep mechanism in section 3.1

α_{it}^{SL}	p1	p2	p3	p4	р5	p6	p7	p8	p9	p10	p11	p12	p13	p14	p15	p16	p17	p18	p19	p20
t1	1	0	1	0	1	0	1	0	1	0	1	1	1	0	0	0	0	0	1	1
t2	1	1	1	1	0	1	0	1	0	1	0	1	1	1	1	1	0	0	1	1
t3	1	1	1	1	1	1	1	0	1	1	1	1	1	1	0	1	0	0	1	0
t4	1	0	1	1	1	0	1	1	0	1	1	1	1	1	0	1	1	1	1	1
E_i^L	4	2	4	3	3	2	3	2	2	3	3	4	4	3	1	3	1	1	4	3
$\alpha_{_{H1}}$											4									

p6 p8 p12 p13 p14 p15 p17 p18 p19 p20 α^{SH}_{ii} p1 p2 p3 p4 p5 p7 p9 p10 p11 p16 t1 t2 t3 t4 E_i^H $\alpha_{_{H2}}$

THE RESULT USED THE SLEEP MECHANISM IN SECTION 3.2

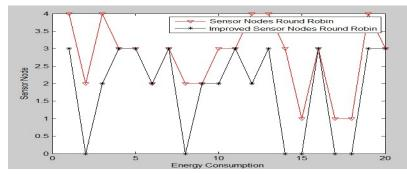


Figure 3. The comparison of energy consumption between Nodes Round Robin and Improved Sensor Nodes Round Robin

Published by Atlantis Press, Paris, France.

© the authors 0074

Through comparing table 1 and table 2, we can clearly see that $\alpha_{H2} \leq \alpha_{H1}$, because $\alpha_{it}^{SH} = 1$ only when $\alpha_{it}^{SL} = 1$. We can obtain that the sleep mechanism in section 3.2 excels the sleep mechanism in section 3.1. At the same time, from the Figure 2, we can see that every sensor node's energy consumption adopting the improved sensor node robin is less than or equal to the energy consumption adopting the sensor node robin.

ACKNOWLEDGMENT

The paper is supported by the Natural Science Foundation of China (NSFC) with Grant No. 60972004, and Nature Science Foundation of Beijing with Grant No. 4122073.

REFERENCES

- Peter Wolfs, Syed Isalm, "Potential Barriers to Smart Grid Technology in Australia", Power Engineering Conference, pp.1-6, 2009.
- [2] Gopalakrishnan lyer, prathima Agrawal, "Smart Power Grids", 42nd South Eastern Symposium on System Theory, USA, 2010.

- [3] Vehbi C.Gungor, Bin Lu, "Opportunities and Challenges of Wireless Sensor Networks In Smart Grid", IEEE Transactions on Industrial Electronics, Vol. 57, no. 10, pp. 3557 – 3564,2010.
- [4] Wang yangguang, Yin xinggen, "Application of Wireless Sensor Networks in Smart Grid", Power System Technology, vol. 34, no. 5, pp.7-11, 2010.
- [5] Tian D, Georganas N D, "A coverage-preserving node scheduling scheme for large wireless sensor networks", In First ACM International Workshop on Wireless Sensor Networks and Applications.
- [6] Deng J, Han Y S, "Balanced-energy sleep scheduling scheme for high density cluster-based sensor networks", Applications and Services in Wireless Networks, pp.99-108, 2004.
- [7] Liu Hai, Wan Peng-jun, "Maximal Lifetime Scheduling in Sensor Surveillance Networks", Conference of the IEEE Computer and Communications Societies, vol. 4, pp. 2482-2491, 2005.
- [8] Liu Jin-xia, "Research on Node Scheduling Schemes in Wireless Sensor Networks", University of Science and Technology of China, China, 2009.
- [9] M. Ismail, M.Y.Sanavullah, "security topology in wireless sensor networks with routing optimisation", Fourth International Conference on Wireless Communication and Sensor Networks, pp.1-15,2008.
- [10] Wang Jian-ping, Li De-ying, "Cross-Layer Sleep Scheduling Design in Service-Oriented Wireless Sensor Networks". IEEETRANSACTIONSONMOBILE COMPUTING, VOL 9, NO 11, pp.1622-1633,2010