

Non-Transitive Binary Relation of Preference in the Case of Random Value Functions, Derived from REPOMP

Natalia D. Nikolova¹, Snejana Ivanova¹, Gergana Georgieva¹, Kiril Tenekedjiev¹

¹N. Vaptsarov Naval Academy, Varna, Bulgaria

natalianik@gmail.com, sneji_di@abv.bg, gvg_123@abv.bg, Kiril.Tenekedjiev@fulbrightmail.org

Abstract

This work analyses decision making situations, where the quantity of the value function associated with the alternatives is a random number with known distribution. The main contribution of the paper is that alternatives are grouped into pseudo indifference classes, where the alternatives are indifferent to at least one of the other alternatives in the class. However, not all elements in the set are indifferent to each other, unlike classical indifference classes. Since the resulting relation of strict preference over pseudo indifference classes turns out to be non-transitive, it is demonstrated both in theory and in terms of an example that it is strongly dependent on the significance level of comparisons in order to allocate alternatives into groups.

Keywords

indifference classes, nontransitivity, hypothesis testing, ranking

1. Introduction

The main task of decision analysis, and more particularly multi-criteria decision making, is to make a choice under uncertainty. Here, each alternative is associated with a consequence. In order to be rational, the decision maker (DM) must obey certain properties of her binary relations of preference, one of which being transitivity (in its different forms). Assume there is a set of n number of objects $B = \{b_1, b_2, b_3, \dots, b_n\}$, where b_i and b_j are two objects from that set. Also assume that the relative preference over the alternatives is measured by a value function $v(\cdot)$ [Ekenberg, 1998]. Then there exists a theorem claiming that if a series of rationality rules apply for the DM's preferences, then the following dependencies hold for the function $v(\cdot)$: $v(b_i) \geq v(b_j) \Leftrightarrow b_i \succeq b_j$ and $v(b_i) > v(b_j) \Leftrightarrow b_i \succ b_j$ (where \succeq is the binary relation "at least as preferred as", and \succ stands for the binary relation "more preferred than", both defined over objects). The opposite statement is trivially true, namely that if the value function corresponds to the above dependencies, then the binary relations of preference correspond to the axioms of rational choice, since they coincide in terms of properties with the binary relations \geq and $>$ over real numbers.

For many alternatives, the result of the comparison may be brought down to strict preference over groups of indifferent objects, called indifference classes. For some alternatives, however, especially when using computer intensive methods, the function $v(\cdot)$ takes random values corresponding to a known distribution. Such a setup is present for the method REPOMP (*Randomized Expert Panel Opinion Marginalizing Procedure*) [Tenekedjiev, Kamenova, Nikolova, 2004]. It offers an approach to analyze the subjective opinion of an expert panel, and a hierarchy of criteria is constructed for the sake of the analysis.

This paper offers a method to order alternatives with random value functions of the above described type. Unfortunately, the resulting binary relation of preference would turn out to be non-transitive and would depend on the significance level of the comparison. In order to compare multiple alternatives, pseudo indifference classes are introduced, where the alternatives are indifferent to at least one of the other alternatives in the class. However, not all elements in the set are indifferent to each other, unlike classical indifference classes.

In what follows, Section 2 presents the properties of binary relations of preference. Section 3 discusses the theory of indifference classes. Section 4 solves the task to order alternatives with random value functions. Section 5 offers a numerical example for the use of the newly proposed approach in solving a task using REPOMP.

2. Properties of classical binary relations of preference

Let B be a set of objects $B = \{b_1, b_2, b_3, \dots\}$. Despite the notation, it may be assumed that B is either finite, infinite countable, or infinite uncountable set. For example, the set of students in a school class, the set of teams in the Premier League (the English soccer championship) last year, the set of real number, the set of consequences in a decision tree, etc. Let's also analyze a condition R for any two elements from the set B . Let's define a logical function for an ordered pair of two arguments from the set B , which takes two values – true and false – at a condition R :

$$f(b_i, b_j) = \begin{cases} \text{true, if } R \text{ holds,} \\ \text{false, if } R \text{ does not hold.} \end{cases} \quad (1)$$

The domain of $f(b_i, b_j)$ is

$$\{(b_i, b_j) \mid b_i, b_j \in B\}. \quad (2)$$

This function is called a *binary relation*, defined over the set B . The notation $b_i R b_j$ stands for the situation where the function $f(b_i, b_j) = \text{"true"}$, whereas $b_i \bar{R} b_j$ stands for the situation, where the function $f(b_i, b_j) = \text{"false"}$. It is obvious that for any ordered pair of objects b_i and b_j one of the following two conditions hold:

$$b_i R b_j \text{ or } b_i \bar{R} b_j. \quad (3)$$

In other words, (3) says that for any ordered pair of objects from the set B the condition R either holds or not. For example, let's analyze the relation "thicker than" defined over the set of books in a library. Then for any two books A and B from that set either A is thicker than B , or A is not thicker than B (which means that A is either as thick as B , or B is thicker). The binary relations may have other properties as well, such as transitivity, symmetry, asymmetry, reflexivity, irreflexivity, comparability, etc.

The result of comparing two objects may be presented by three relations: "more preferred according to the DM than", "equally preferred according to the DM to", and "at least as preferred according to the DM as". These three binary relations are usually called *preference orders* [Daniels, 1999; Sung, 2000]. Regardless of the name, these relations are not always orders, i.e. they are not always transitive:

A) The relation "is more preferred according to the DM than" shall be shortly called *strict preference* and shall be denoted by \succ . The dependence $b_i \succ b_j$ means that if the DM is offered a choice between these two objects, then she will be quite dissatisfied if forced to take b_j later on;

B) The relation "is equally preferred according to the DM to" shall be shortly called *indifference* and shall be denoted by \sim . The dependence $b_i \sim b_j$ means that if the DM is offered a choice between the two objects, then she will not be disappointed if either forced to take b_i or b_j ;

C) The relation "is at least as preferred according to the DM as" shall be shortly called *weak preference* and shall be denoted by \succeq . The dependence $b_i \succeq b_j$ means that if the DM is offered the choice between the two objects, then she will not be disappointed if forced to take b_j .

The necessity to choose the best alternative imposes rationality in the preferences of the DM. What follows are nine requirements to the binary relations \succ and \sim , which guarantee that the DM has rational preferences, expressed by her value system:

1) The strict preference of the rational DM must be *transitive* (support on this seemingly axiomatic rule is provided in [French, 1993; Sugden, 1999]):

$$\text{if for any three objects } b_i, b_j, b_k \text{ the DM holds } b_i \succ b_j \text{ and } b_j \succ b_k, \quad (4)$$

then she must also hold $b_i \succ b_k$.

2) The strict preference of the rational DM must be asymmetric:

$$\text{if for any two objects } b_i, b_j \text{ the DM holds } b_i \succ b_j, \quad (5)$$

$$\text{then she must also hold } b_j \not\succ b_i.$$

3) The strict preference of the rational DM must be irreflexive:

$$\text{there is no object } b_i \text{ such that the DM holds } b_i \succ b_i. \quad (6)$$

4) The indifference of the rational DM must be transitive:

$$\text{if for any objects } b_i, b_j, b_k \text{ the DM holds } b_i \sim b_j \text{ and } b_j \sim b_k, \quad (7)$$

$$\text{then she must also hold } b_i \sim b_k.$$

5) Indifference of the rational DM must be symmetric:

$$\text{if for any two objects } b_i, b_j \text{ the DM holds } b_i \sim b_j, \quad (8)$$

$$\text{then she must also hold } b_j \sim b_i.$$

6) Indifference of the rational DM should be reflexive:

$$\text{for each object } b_i \text{ the DM should hold } b_i \sim b_i. \quad (9)$$

7) Mutual transitivity of strict preference and indifference:

$$\text{if for any objects } b_i, b_j, b_k \text{ the DM holds } b_i \succ b_j \text{ and } b_j \sim b_k, \quad (10)$$

$$\text{then she must hold } b_i \succ b_k.$$

8) Mutual transitivity between indifference and strict preference:

$$\text{if for any objects } b_i, b_j, b_k \text{ the DM holds } b_i \sim b_j \text{ and } b_j \succ b_k, \quad (11)$$

$$\text{then it should also hold } b_i \succ b_k.$$

9) Trichotomy of strict preference and indifference

$$\text{for any two objects } b_i, b_j \text{ the DM should hold exactly one of the following:} \quad (12)$$

$$b_i \succ b_j, b_j \succ b_i, b_i \sim b_j.$$

The rationality of preferences, expressed by \succeq , is defined in a set of five axioms:

1) Comparability:

For each two objects b_i, b_j the DM thinks that exactly one of the following three statements holds:

$$b_i \succ b_j \text{ and } b_j \not\succ b_i; b_j \succ b_i \text{ and } b_i \not\succ b_j; b_i \succ b_j \text{ and } b_j \succ b_i. \quad (13)$$

2) Transitivity:

If for any three objects b_i, b_j, b_k the DM thinks that

$$b_i \succ b_j \text{ and } b_j \succ b_k, \quad (14)$$

then she must also think that

$$b_i \succ b_k.$$

3) Reflexivity:

$$\text{for all objects } b_i \text{ the DM should think that } b_i \succ b_i \quad (15)$$

4) Consistency of \sim and \succ

$$\text{or any two objects } b_i, b_j \text{ the DM thinks that } b_i \sim b_j \text{ if and only if she holds } b_i \succ b_j \text{ and } b_j \succ b_i. \quad (16)$$

5) Consistency of \succ and \succsim

$$\text{for any two objects } b_i, b_j \text{ the DM thinks that } b_i \succ b_j \text{ if and only if she holds } b_j \not\succ b_i \text{ and } b_i \succ b_j. \quad (17)$$

3. Indifference classes

Let I_1, I_2, \dots, I_m be a partition of the set B of objects:

$$B \equiv I_1 \cup I_2 \cup \dots \cup I_m. \quad (18)$$

$$I_i \cap I_j \equiv \emptyset, \forall i \neq j. \quad (19)$$

All elements that belong to a given subset $I_i, i=1, 2, \dots, m$, must be equally preferred by the DM. Such a subset is called *indifference class*. Let b_i be available from the indifference class I_j . Then it is possible to identify the elements of the subset I_j and be called the indifference class of b_i . An indifference class $I(b_i)$ may be identified for each object b_i from the set B , as all objects from B that are indifferent to b_i :

$$I_j \equiv I(b_i) \equiv \{b_k \in B \mid b_k \sim b_i\}. \quad (20)$$

The binary relation \succ_i - "the indifference class I_k is preferred over the indifference class I_j " may be defined over the set of indifference classes $\{I_1, I_2, \dots, I_m\}$. This means that according to the DM, all elements in I_k are strictly preferred over all elements of I_j :

$$I_k \succ_i I_j \Leftrightarrow b_p \succ b_q, \quad \forall b_p \in I_k, \forall b_q \in I_j. \quad (21)$$

The essence of the indifference classes approach is to find the preference order of those objects, as follows:

$$I_1 \succ_i I_2 \succ_i \dots \succ_i I_m. \quad (22)$$

It is possible to prove that if the preferences of the DM obey the axioms of rational choice (see Section 2), then the ranking of objects using the indifference classes would be rational. The following statements hold:

– if two indifference classes have a common object, then those coincide, i.e.

$$\text{if } I(b_i) \cap I(b_j) \neq \emptyset, \text{ then } I(b_i) \equiv I(b_j) \quad (23)$$

– if two objects are mutually indifferent, then their indifference classes coincide, i.e.

$$\text{if } b_i \sim b_j, \text{ then } I(b_i) \equiv I(b_j); \quad (24)$$

– if an object is strictly preferred over another, then each member of the indifference class of the first object is also strictly preferred over each member of the indifference class of the second object, i.e.

$$\text{if } b_i \succ b_j, \text{ then } b_p \succ b_q, \quad \forall b_p \in I(b_i), \forall b_q \in I(b_j). \quad (25)$$

The indifference classes method [Gilboa, Schmeidler, Wakker, 2001; Ghirardato, Marinacci, 2000] is the best nonfunctional method to express the preferences of the DM over a given set of objects B . It is a compact and clear approach, constructed on the grounds of the relations "strict preference" and "indifference", which are highly intuitive. There is a mathematical elegance in the proofs that use the apparatus of indifference classes, which is why they are often used in specialized research works in decision analysis. The only drawback of the approach comes from the fact that the DM wishes to express preferences over objects instead of sets of objects.

4. Ordering of alternatives in the case of random value functions

Assume there are c number of alternatives b_1, b_2, \dots, b_c . Let the value function $v_k = v(b_k)$ of the k -th alternative b_k be a random variable, with PDF – $f_k(v)$. Let med_k be the median of the random variable b_k . That is,

$$0.5 = \int_{-\infty}^{med_k} f_k(v) dv. \quad (26)$$

Let $med_s < med_t$. Let's construct a statistical test regarding the equality of v_s and v_t , whereas the alternative

hypothesis is $v_s < v_k$. Let the hypothesis H_0 is tested at a given significance level α . If $med_s = med_l$, then p_{value} may be set to 0.5. Otherwise, p_{value} between the alternatives s and l may be calculated using the formula

$$p_{value}(s, l) = \int_{-\infty}^{+\infty} \int_{-\infty}^{v_s} f_l(v_l) dv_l dv_s. \quad (27)$$

Often, $f_k(v)$ is approximated as a sum of delta functions with an area of $1/n_k$, centered over experimentally derived realizations of the random variable v_k : $v_{k,1}, v_{k,2}, \dots, v_{k,n_k}$. Then, p_{value} may be simplified as:

$$\begin{aligned} p_{value}(s, l) &= \frac{1}{n_s n_l} \sum_{j=1}^{n_s} \sum_{i=1}^{n_l} 1 = \\ &= \frac{1}{n_s n_l} \sum_{j=1}^{n_s} \sum_{i=1}^{n_l} L(v_{s,j} > v_{l,i}) \end{aligned} \quad (28)$$

where $L(condition)$ stands for 1 if the condition in the brackets is true, and 0 if the condition in the brackets is not true. The value of p_{value} is in fact the number of pairs from the realization of the two random variables v_s and v_k , where the "small" variable is larger than the "large" variable, divided by the number of all possible comparisons. As it is evident from the above formula, this is a non-parametric test that is based on almost no assumptions.

If $p_{value}(s, l) < \alpha$, then the null hypothesis is rejected, thus the random variable v_k is less than the random variable v_l . This implies that $b_l \succ b_s$. By analogy, if $p_{value}(s, l) \geq \alpha$, then the null hypothesis fails to be rejected, thus the random variable v_k is considered equal to v_l . This implies that $b_l \sim b_s$. Evidently, the so-defined indifference and weak preference would not be transitive, and the mutual transivities also do not hold, i.e. formulae (7), (10), (11), and (14) are not true. Only the strict preference relation would be transitive, i.e. formula (4) is true.

In the case of c alternatives, finding the ordering under non-transitivity is not an easy task. Let the alternatives be sorted in descending order of their medians. Let $ord(z)$ be the number of the alternative at the z -th place in this ordering:

$$med_{ord(1)} \geq med_{ord(2)} \geq \dots \geq med_{ord(c)} \quad (29)$$

Then, if $p_{value}(ord(k+1), ord(k)) < \alpha$, then $b_{ord(k)} \succ b_{ord(k+1)}$. Otherwise, $b_{ord(k)} \sim b_{ord(k+1)}$. This rule is applied for $k=1, 2, \dots, c-1$. In the resulting multiple preference order, among all alternatives between each two consecutive alternatives there is indifference or strict preference. Let's denote the count of the strict preference signs as R . For example, for $c=10$ one possible result is:

$$\begin{aligned} b_{ord(1)} &\succ b_{ord(2)} \sim b_{ord(3)} \sim b_{ord(4)} \succ b_{ord(5)} \sim \\ &\sim b_{ord(6)} \succ b_{ord(7)} \sim b_{ord(8)} \sim b_{ord(9)} \sim b_{ord(10)} \end{aligned}$$

Then $R=3$. From each multiple preference order, $R+1$ pseudo-indifference classes I^p can be formed as follows: the first pseudo indifference class I_1^p starts at the beginning of the multiple preference order and ends at the first strict preference sign. The i -th pseudo indifference class I_i^p for $i=2, 3, \dots, r$, would contain the alternatives between the $i-1$ -th and the i -th strict preference signs. The last pseudo-indifference class I_{R+1}^p would contain the alternatives after the last strict preference sign. Of course, if in the multiple preference order, there are only indifference signs, then all alternatives belong to one pseudo indifference class by the alternatives that lay between each two consecutive strict preferences. For the above example, there are four indifference class I_1^p .

For the example given above, $I_1^p \succ I_2^p \succ I_3^p \succ I_4^p$, where $I_1^p = \{b_{ord(1)}\}$, $I_2^p = \{b_{ord(2)}, b_{ord(3)}, b_{ord(4)}\}$, $I_3^p = \{b_{ord(5)}, b_{ord(6)}\}$, $I_4^p = \{b_{ord(7)}, b_{ord(8)}, b_{ord(9)}, b_{ord(10)}\}$.

Between each two elements from two different indifference classes, there is strict preference, exactly as the case is with the indifference classes. However, it is not possible to say what the relation between each two alternatives in a single pseudo-indifference class is – strict preference or indifference, unlike the indifference classes where there is indifference between all objects in the class. However, each alternative of a given pseudo-indifference class is indifferent at least to one of the other alternatives in this class, exactly as with indifference classes. In a sense, the pseudo indifference classes are a generalization of classical indifference classes. An interesting property of pseudo indifference classes is that when they contain one or two elements, they actually transform into indifference classes. Another interesting property is that when they contain at least three elements, two of them at most may have less than two elements from the pseudo indifference class to which they are indifferent.

5. Numerical experiment

The REPOMP procedure (Randomized Expert Panel Opinion Marginalizing Procedure) analyzes the subjective opinion of an expert panel in multi-criteria decision making situations. In the example, the REPOMP procedure is employed to analyze the progress of work in the national spatial data infrastructures of 26 countries from the EU. Initial screening has outlined only 13 out of these 26 countries to be subjected to analysis. The methodology is based on expert estimates regarding the significance of a hierarchy of criteria, and the assessment of each country against those criteria. As a result of the analysis, two countries should be outlined and visited in order to exchange good practices in the elaboration of the

spatial data infrastructure. A detailed description of this example is provided in [Ivanova et al., 2013]. A grouping in pseudo indifference classes shall be conducted with the help of the approaches discussed in the previous sections.

The REPOMP procedure has five steps of application, which follow consecutively below.

1. *Expert definition of a hierarchy structure of primitive (directly estimated) and marginal (calculated on the basis of their components' estimates) criteria;*

The hierarchy of criteria defined with the help of six experts divides the main marginal criterion K into $b=3$ base marginal criteria: K_1 - "Quality of the country's system", K_2 - "Benefits from the visit", K_3 - "Technical aspects of the visit" and each of them is divided into more marginal criteria.

2. *Estimating the significance coefficients for each criterion by each expert.*

For each of the criteria the experts have given estimates for their coefficient of significance according to the following scale: 0 – criterion with no significance for the case; 1 – criterion with very low significance for the case; 2 – criterion with low significance for the case; 3 – criterion with medium significance for the case; 4 – criterion with high significance for the case; 5 – criterion with extremely high significance for the case.

3. *Estimating alternatives against the primitive criteria by each expert*

The experts have evaluated all the countries according to the degree to which they fulfill the requirements stated in the directly estimated criteria. The ranking scale, which is used, is from 1 to 9, the latter being the highest estimate. Considering that, the preferred alternative is the one with the highest total marginal indicator.

4. *Calculating the total marginal criterion (ranking ball) for each alternative*

In this stage, the estimates of the experts from steps 2 and 3 are combined in order to calculate the total marginal indicator for each alternative. At each hierarchy level the coefficients of significance are used as weight coefficients to the experts' estimates on how the alternatives meet the criteria.

5. *Calculating the ranking ball standard deviation for each technology*

Since the actual panel consists of a random sample from the general population of all possible experts, then the acquired ranking ball value is an actual estimate. In another similar experiment, another ranking ball shall be obtained. In a hypothetic world, a great number (M) of similar experiments can be performed in order to obtain a great number of point-estimates of the ranking ball, and eventually find the characteristics of its distribution. REPOMP applies the Bootstrap modification of Monte Carlo, described in [Efron, Tibshirani, 1993]. The essence of the Bootstrap method is in the generation of a great number M of synthetic learning samples with a structure identical to the one of the actual learning sample, which are obtained from the latter by drawing with replacement. As a result, M number of synthetic ranking balls are

obtained. A pseudo-reality is built, where the actual estimates of the true parameters replace the true parameter.

Figure 1 shows the densities of alternative's ball estimates and Table 1 shows a summary of the results of all the countries obtained with $M=5000$ Bootstrap experiments, including ranking ball, mean value and standard deviation.

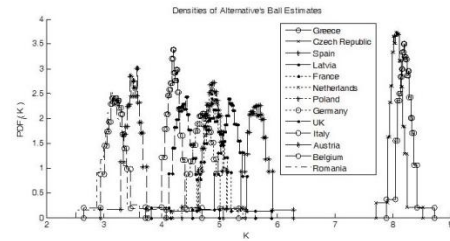


Fig. 1. Densities of the alternative's ranking ball estimates

Table 1. Summary of the results, obtained with $M=5000$ Bootstrap experiments

Greece: mean ball=8.2273 , median ball=8.2195 , ball std= 0.123
Czech Republic: mean ball=8.0737 , median ball=8.0699 , ball std= 0.107
Spain: mean ball=5.6442 , median ball=5.6429 , ball std= 0.174
Latvia: mean ball=5.1910 , median ball=5.1923 , ball std= 0.181
France: mean ball=4.9077 , median ball=4.9085 , ball std= 0.191
Netherlands: mean ball=4.8888 , median ball=4.8908 , ball std= 0.161
Poland: mean ball=4.8777 , median ball=4.8809 , ball std= 0.154
Germany: mean ball=4.7206 , median ball=4.7209 , ball std= 0.189
UK: mean ball=4.3823 , median ball=4.3789 , ball std= 0.174
Italy: mean ball=4.2048 , median ball=4.2050 , ball std= 0.131
Austria: mean ball=3.5115 , median ball=3.5129 , ball std= 0.145
Belgium: mean ball=3.2038 , median ball=3.2050 , ball std= 0.162
Romania: mean ball=3.1503 , median ball=3.1556 , ball std= 0.169

The significance of the difference between each two consecutive alternatives from the ranking may be analyzed by testing the null hypothesis H_0 – "alternative i is indiscernible from alternative j " and the alternative hypothesis H_1 – "alternative i is discernible from alternative j ". There is a probability of making an error while separating two consecutive alternatives from the ranking. If the critical probability for the separation error is p_{crit} , then for each two alternatives for which the p_{value} does not exceed p_{crit} , the null hypothesis is rejected and the alternative one is accepted, i.e. they are discernible (alternative i is better than j). When the p_{value} exceeds p_{crit} , the null hypothesis is accepted, i.e. the alternatives are indiscernible. Having that in mind, Fig. 2 shows the alternatives, grouped in *pseudo indifference classes* at $p_{crit}=0.05$, based on the information from Table 2.

Table 2. Resulting preferences from the hypothesis tests at $p_{crit}=0.05$

Greece ~ Czech Republic (p_value=0.1709)
Czech Republic > Spain (p_value=0.0000)
Spain > Latvia (p_value=0.0349)
Latvia ~ France (p_value=0.1408)
France ~ Netherlands (p_value=0.4690)
Netherlands ~ Poland (p_value=0.4805)
Poland ~ Germany (p_value=0.2608)
Germany ~ UK (p_value=0.0956)
UK ~ Italy (p_value=0.2081)
Italy > Austria (p_value=0.0002)
Austria ~ Belgium (p_value=0.0788)
Belgium ~ Romania (p_value=0.4150)

Greece > Spain (p_value=0.0000)
Czech Republic > Latvia (p_value=0.0000)
Spain > France (p_value=0.0019)
Latvia ~ Netherlands (p_value=0.1055)
France ~ Poland (p_value=0.4508)
Netherlands ~ Germany (p_value=0.2499)
Poland > UK (p_value=0.0189)
Germany > Italy (p_value=0.0133)
UK > Austria (p_value=0.0000)
Italy > Belgium (p_value=0.0000)
Austria > Romania (p_value=0.0497)

Greece > Latvia (p_value=0.0000)
Czech Republic > France (p_value=0.0000)
Spain > Netherlands (p_value=0.0006)
Latvia ~ Poland (p_value=0.0929)
France ~ Germany (p_value=0.2435)
Netherlands > UK (p_value=0.0185)
Poland > Italy (p_value=0.0005)
Germany > Austria (p_value=0.0000)
UK > Belgium (p_value=0.0000)
Italy > Romania (p_value=0.0000)

Greece > France (p_value=0.0000)
Czech Republic > Netherlands (p_value=0.0000)
Spain > Poland (p_value=0.0004)
Latvia > Germany (p_value=0.0356)
France > UK (p_value=0.0235)
Netherlands > Italy (p_value=0.0007)
Poland > Austria (p_value=0.0000)
Germany > Belgium (p_value=0.0000)
UK > Romania (p_value=0.0000)

Greece > Netherlands (p_value=0.0000)
Czech Republic > Poland (p_value=0.0000)
Spain > Germany (p_value=0.0001)
Latvia > UK (p_value=0.0009)
France > Italy (p_value=0.0018)
Netherlands > Austria (p_value=0.0000)
Poland > Belgium (p_value=0.0000)
Germany > Romania (p_value=0.0000)

Greece > Poland (p_value=0.0000)
Czech Republic > Germany (p_value=0.0000)
Spain > UK (p_value=0.0000)
Latvia > Italy (p_value=0.0000)
France > Austria (p_value=0.0000)
Netherlands > Belgium (p_value=0.0000)
Poland > Romania (p_value=0.0000)

Greece > Germany (p_value=0.0000)
Czech Republic > UK (p_value=0.0000)
Spain > Italy (p_value=0.0000)
Latvia > Austria (p_value=0.0000)
France > Belgium (p_value=0.0000)
Netherlands > Romania (p_value=0.0000)

Greece > UK (p_value=0.0000)
Czech Republic > Italy (p_value=0.0000)
Spain > Austria (p_value=0.0000)
Latvia > Belgium (p_value=0.0000)
France > Romania (p_value=0.0000)

Greece > Italy (p_value=0.0000)
Czech Republic > Austria (p_value=0.0000)
Spain > Belgium (p_value=0.0000)
Latvia > Romania (p_value=0.0000)

Greece > Austria (p_value=0.0000)
Czech Republic > Belgium (p_value=0.0000)
Spain > Romania (p_value=0.0000)

Greece > Belgium (p_value=0.0000)
Czech > Romania (p_value=0.0000)

Greece > Romania (p_value=0.0000)

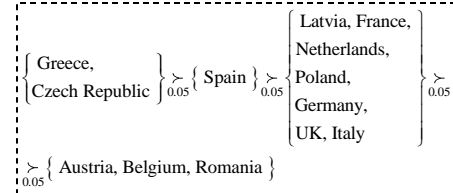


Fig. 3.1 Indifference classes at $p_{crit}=0.05$

The same analysis is performed at a significance level of $p_{crit}=0.001$, in order to compare how the groups of alternatives vary with the change of p_{crit} . The results are given in Table 3 and on Fig. 3.1 and 3.2

Table 3. Resulting preferences from the hypothesis tests at $p_{crit}=0.001$

Greece ~ Czech Republic (p_value=0.1709)
Czech Republic > Spain (p_value=0.0000)
Spain ~ Latvia (p_value=0.0349)
Latvia ~ France (p_value=0.1408)
France ~ Netherlands (p_value=0.4690)
Netherlands ~ Poland (p_value=0.4805)
Poland ~ Germany (p_value=0.2608)
Germany ~ UK (p_value=0.0956)
UK ~ Italy (p_value=0.2081)
Italy ~ Austria (p_value=0.0002)
Austria ~ Belgium (p_value=0.0788)
Belgium ~ Romania (p_value=0.4150)




Fig. 3.2 Indifference classes at $p_{crit}=0.001$

At a significance level of $p_{crit}=0.15$, the resulting rankings are given by Table 4 and on Fig. 4.

Table 4. Resulting preferences from the hypothesis tests at $p_{crit}=0.15$

Greece ~ Czech Republic (p_value=0.1709)
Czech Republic > Spain (p_value=0.0000)
Spain > Latvia (p_value=0.0349)
Latvia > France (p_value=0.1408)
France ~ Netherlands (p_value=0.4690)
Netherlands ~ Poland (p_value=0.4805)
Poland ~ Germany (p_value=0.2608)
Germany > UK (p_value=0.0956)
UK ~ Italy (p_value=0.2081)
Italy > Austria (p_value=0.0002)
Austria > Belgium (p_value=0.0788)
Belgium ~ Romania (p_value=0.4150)

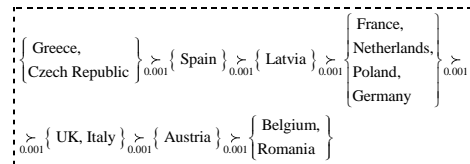


Fig. 4. Indifference classes at $p_{crit}=0.15$

At a significance level of $p_{crit}=0.30$, the resulting rankings are given by Table 5 and on Fig. 5.

6. Conclusions

This paper had its main contribution in presenting an approach to rank multiple alternatives with the use of pseudo indifference classes. Those resulted from the random character of the quantities of the value function for the alternatives in some cases, e.g. in computer intensive analysis. In order to analyze the way to put the alternatives into groups, hypothesis tests were proposed in the paper. Following the results from the tests, it was shown that since the resulting binary relation of strict preference finally turned out to be non-transitive, the final content of the pseudo indifference classes strongly depended on the significance level of the comparison. This statement is clearly shown in the example from Section 5, where the values of 0.05, 0.001, 0.15, and 0.30 were selected as significance values. The first two best options (Greece and Czech Republic) wall into different pseudo indifference classes only when the significance level has higher values (e.g., $p_{crit}=0.30$).

Table 5. Resulting preferences from the hypothesis tests at $p_{crit}=0.30$

Greece is preferred to Czech Republic (p_value=0.1709)
Czech Republic is preferred to Spain (p_value=0.0000)
Spain is preferred to Latvia (p_value=0.0349)
Latvia is preferred to France (p_value=0.1408)
France is indistinctive from Netherlands (p_value=0.4690)
Netherlands is indistinctive from Poland (p_value=0.4805)
Poland is preferred to Germany (p_value=0.2608)
Germany is preferred to UK (p_value=0.0956)
UK is preferred to Italy (p_value=0.2081)
Italy is preferred to Austria (p_value=0.0002)
Austria is preferred to Belgium (p_value=0.0788)
Belgium is indistinctive from Romania (p_value=0.4150)



Fig. 5. Indifference classes at $p_{crit}=0.30$

7. Acknowledgments

The preparation of this paper is financially supported by the ERASMUS MUNDUS project 545867-EM-1-2013-1-DE-ERA MUNDUS-EMA21 - EUREKA SD, entitled "Enhancement of University Research and Education in Knowledge Areas useful".

References

- [1] Daniels, J. Micro Models. University of Delaware, College of Business and Economics, 1999 <http://medusa.be.udel.edu/MicroModels/Indifference.htm>
- [2] Efron, B., R. J. Tibshirani. An Introduction to the Bootstrap. Chapman & Hall, 1993.
- [3] Ekenberg, L. Order and Value Assignment. Mid Sweden University, Sweden, Hosten, 1998

<http://www.ite.mh.se/~love/ba2/preforder2.html>

- [4] French, S. Decision Theory: an Introduction to the Mathematics of Rationality, 1993 Ellis Horwood.
- [5] Ghirardato, P., M. Marinacci. The impossibility of Compromise: Some Uniqueness Properties of Expected Utility Preferences. California Institute of Technology, Universita di Bologna, 2000. <http://masada.hss.caltech.edu/~paolo/uniqwp.pdf>
- [6] Gilboa, I., D. Schmeidler, P. P. Wakker. Utility in Case-Based Decision Theory, Journal of Economic Theory, Vol. 105, pp. 483–502, 2002.
- [7] Ivanova, S., Nikolova, N.D., Kalinov, K., Mednikarov, B., Tenekedjiev, K., Selection of Adequate Models for Development of Spatial Data Infrastructure using REPOMP, Proc. First International Conference of Black Sea Association of Maritime Institutions (BSAMI) – “BSAMI 2013”, 25-27.06.2013, Admiral Ushakov State Maritime University, Novorossiysk, Russia, 2013 (in print)
- [8] Sugden, R. The Consistency or Inconsistency of Preferences under Risk and Over Time: Summary of Findings. An Economic and Social Research Council Research Programme (ESRC), School of Economics and Social Studies, University of East Anglia, 1999. <http://www.ukc.ac.uk/ESRC/sugrep.htm.durgo>
- [9] Sung, Y. Individual Choice and Preferences. National Taiwan University, 2000. <http://www.cc.ntu.edu.tw/~ysung/articles/PoliEcon/ch1.pdf>.
- [10] Tenekedjiev, K., S. Kamenova, N.D. Nikolova. Formalized Procedure for Ranking Alternatives in Developing Environmental Programs, Journal of Cleaner Production, Elsevier, 12(4), 353-360, 2004.